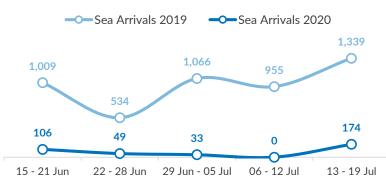


Aegean Islands Weekly Snapshot

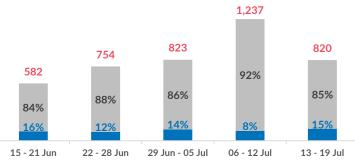
Arrivals

This week, 174 people arrived on the Aegean islands, an increase from last week's 0 arrivals but a decrease from last year's 1,339 arrivals during the same period.

The average daily arrivals on all islands this week equaled 25, compared to 0 in the previous week.



Departures to the mainland



UNHCR supported transfers Other departures* Total number of departures

Present Population on the Islands

Some 31,700 refugees and asylum-seekers reside on the Aegean islands. The majority of the population on the Aegean islands are from Afghanistan (49%), Syria (18%) and Somalia (6%).

Women account for 22% of the population, and children for 33% of whom nearly 7 out of 10 are younger than 12 years old.

Approximately 12% of the children are unaccompanied separated, mainly or from Afghanistan.

Shielding against Covid-19

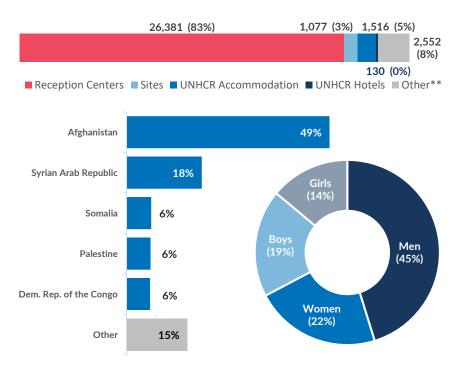
To 'shield' the older and immune-compromised asylum-seekers from the risk of COVID19, UNHCR is currently prioritizing their transfer out of the island RICs into ESTIA apartments on the islands or the mainland and hotels on the islands. This week, 83 people were moved, of whom 13 to ESTIA on the mainland, 39 to ESTIA on the island and 31 to Kara Tepe site in Lesvos.

Entry Points by Sea

Lesvos received the highest number of arrivals (168), followed by the Dodecanese islands (6). Samos and Chios received no arrivals.



This week, 820 asylum-seekers departed, once authorized by the authorities, from the Aegean islands to the mainland. Of those, 122 were transferred by the Government with the support of UNHCR to ESTIA apartments currently managed by UNHCR.



more information: UNHCR Operation Portal - Greece

Published on 21 July 2020

*Other departures includes i) transfers within IOM AVRR, ii) transfers of UASCs to State-run facilities, iii) transfers both to open reception facilities/sites and closed centres in the mainland organised and supported by the Government and iv) those who depart on their own means (following the lift of geographical restriction). **Other includes other facilities and self

accommodated. Statistics regarding Returns in the framework of the EU-Turkey Statement, can be found in UNHCR's data portal.

Data Sources: Population data – UNHCR estimates based on enrolment; Arrivals/Departures – Hellenic Police, Hellenic Coast Guard.

Figures are subject to future adjustment based on consolidated figures provided by authorities. Percentages may not total 100 due to rounding.